#### **Revised Backup**

## Palm Beach County: Strategic Planning & Performance Management



Moving from Outstanding to Excellent!



## ECONOMIC DEVELOPMENT CROSS-DEPARTMENTAL TEAM

December 15, 2020

## ECONOMIC DEVELOPMENT CROSS-DEPARTMENTAL TEAM MEMBERS



Paul Connell – Parks and Recreation ~ Sherry Howard – Housing and Economic Sustainability (DHES) ~ Bryan Davis – Planning, Zoning & Building (PZB) ~ Natalie Diaz Rodriguez – Community Services ~ Alicia Garrow – Libraries ~ Ike Powell – Youth Services ~ Rob Shelt – Public Safety ~ Gary Sypek – Airports ~Leilani Yan – Human Resources ~ Kenny Rampersad – Water Utilities (WUD) ~ Kimberly Hude – Fire Rescue ~ Arthur Kristein – Cooperative Extension ~ Tonya Davis Johnson - Office of Equal Business Opportunity (OEBO)



Kenisha James - Office of Equal Business Opportunity ~ Glenn Jergensen – Tourist Development Council (TDC) ~ Sylvia Doby - Planning, Zoning & Building ~ Chrystal Mathews – Office of Community Revitalization (OCR) ~ Mark Osinga – Facilities Development & Operations ~ Alan Chin-Lee - Housing and Economic Sustainability ~ Lisa Master – Office of Financial Management & Budget (OFMB) ~ Alternates ~ Allen Gray – Rebecca Schnirman – Amanda Vomero – Houston Tate

## **STRATEGIC** PRIORITY: ECONOMIC DEVELOPMENT

"To promote economic revitalization by driving the creation of employment opportunities while reducing disparities and improving quality of life for everyone."

#### **Economic Development Goals:**

- 1. Support preservation and recovery of existing businesses including tourism & hospitality adversely impacted by COVID-19
- 2. Advance a stable and diversified economic base that maximizes jobs for County residents
- 3. **Promote entrepreneurial development opportunities**
- 4. Revitalize communities to support economic development
- 5. Support and promote a viable and diverse agricultural industry
- 6. Enhance and expand opportunities for paid and unpaid student and apprenticeship programs

## **Strategies:**

- CARES Restart Business Grant Program
  - To Assist Businesses:
    - With 25 or less employees (with \$30M dedicated to businesses with 5 or less)
    - \$5M or less annual gross receipts
  - Grant Awards
    - Up to \$25,000 for businesses subject to Emergency Closures



Verdenia Baker and Dorritt Miller review the database that tracks Restart Business Grant applications.

Teamwork Getting Restart Business Grants Program Going

• Up to \$15,000 for other businesses affected by COVID-19



Mestizo Peruvian Cuisine Economic Development CDT

3

#### **Rudy's Stand Up Saloon**





**Terry's Hair Studio** 

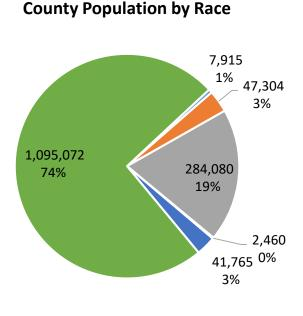
Hardest hit with job loss: Accommodations & Food Service, Retail Trade Health Care & Social Assistance

Number of Employees		oroved cations	Amoun Awarde		
≤ 25	5030	99.64%	\$76,508,671.42	99.50%	
> 25	18	0.36%	\$381,047.00	0.50%	
TOTAL	5	048	\$76,889,71		5.000
				b	Ver 5,000 usinesses ceived ove
Gross Receipts or Sales		oroved cations	Amoun Awarde	it	\$76M in ssistance
≤ \$250,000	3683	72.96%	\$53,434,226.22	69.49%	
> \$250,000	1225	29.36%	\$23,455,492.20	30.51%	
TOTAL	5	048	\$76,889,71	8.42	

4 Economic Development CDT

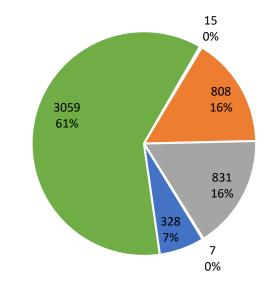
As of 12/08/2020

### Metrics – Diversity in Approved Applications



- American Indian/Alaska Native
- Asian
- Black or African American
- Native Hawaiian or Other Pacific Islander
- Other
- White

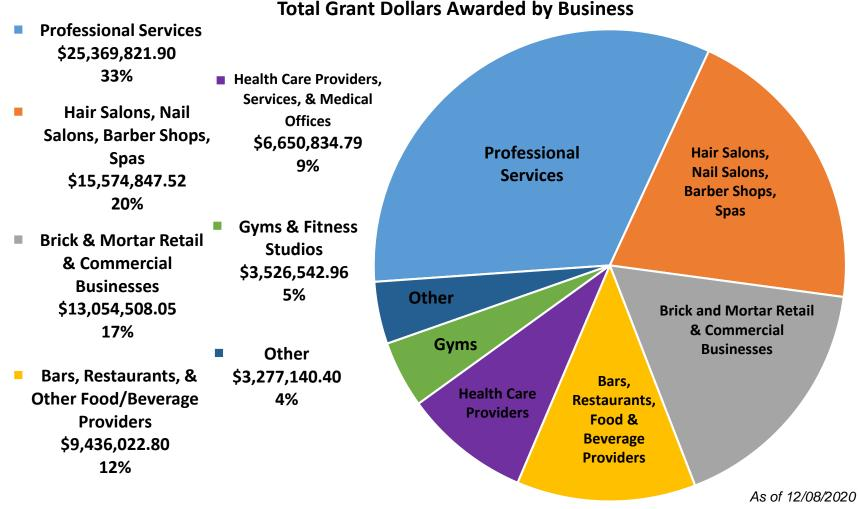
Number of Approved Applications by Race



- American Indian/Alaska Native
- Asian
- Black or African American
- Native Hawaiian or Other Pacific Islander
- Other
- White

As of 12/08/2020

#### Metrics – Assistance by Business Type



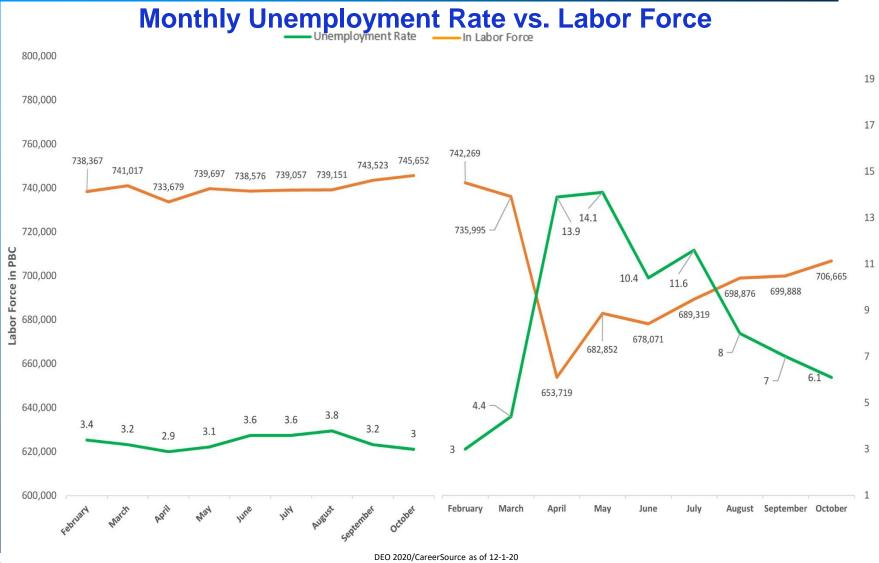
#### conomic Development CD

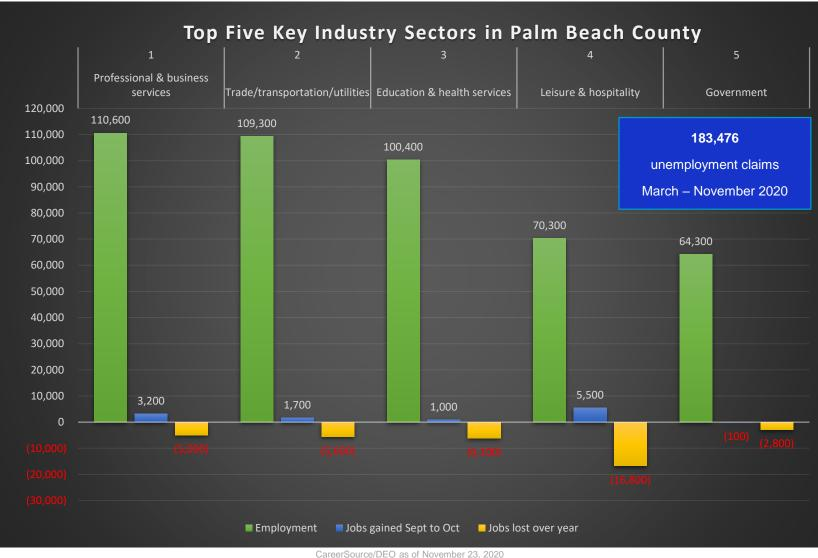
6

Metrics – \$76,889,718.42 Awarded by City					
Acreage	\$25,000.00	Manalapan	\$34,967.50		
Atlantis	\$124,314.00	Mangonia Park	\$43,239.45		
Belle Glade	\$522,572.50	North Palm Beach	\$1,610,977.21		
Boca Raton	\$12,017,849.81	Ocean Ridge	\$39,495.00		
Boynton Beach	\$7,195,774.02	Pahokee	\$124,520.00		
Canal Point	\$30,548.00	Palm Beach	\$771,252.00		
Delray Beach	\$5,695,418.09	Palm Beach Gardens	\$4,331,132.28		
Greenacres	\$1,702,913.06	Palm Beach Shores	\$102,699.50		
Haverhill	\$31,658.50	Palm Springs	\$867,134.00		
Highland Beach	\$38,100.00	Riviera Beach	\$1,451,833.72		
Hypoluxo	\$63,825.00	Royal Palm Beach	\$2,000,389.50		
Juno Beach	\$453,420.00	Singer Island	\$8,861.00		
Jupiter	\$4,978,666.48	South Bay	\$52,146.00		
Lake Clarke Shores	\$73,868.50	South Palm Beach	\$21,875.00		
Lake Park	\$924,800.52	Tequesta	\$753,443.37		
Lake Worth Beach	\$7,330,349.49	Wellington	\$4,034,067.72		
Lantana	\$1,068,059.59	West Palm Beach	\$17,311,445.91		
Loxahatchee	\$1,028,101.70	Westlake	\$25,000.00		

**Economic Development CDT** 

7





9

#### PERMIT INTAKE AT-A-GLANCE

			September 2019	Septen	nber 2020	
Walk-in Custome	rs		5,584	1	,667	*An increase from
Online submittals	5		0	5	,495	4,432 to 7,224
ISSUANCE AT-A	-GLANCE			Value of		permits have been issued and \$235M
Year	Primary	Subs	Total Permits	Construction	Permit Fees	in Value of
September 2020	4,677	2,547	7,224	\$235,354,835.00	\$2,498,553.67	Construction
September 2019	2,683	1,749	4,432	\$105,304,117.00	\$1,228,709.28	

8000 7000

6000

5000

Number of Permits Issued

#### PERMIT COMPARISON

	FY'19	FY'20	%Chg
Permits issued	75,573	79,800	+5.6
Single Family Starts	1,725	2,349	+36.2
Multi-Family Starts	758	1,721	+127
New Residential Value	\$773M	\$1.1B	+42.3
All Const. Value	\$1.6B	\$2.1B	+31.2

Monthly Permits Issued 2019 - 2020 **Excludes Decal Permits** 5429 5392 5348 5302 ğ 4840 4432 4160 September November March April December January AUBUST october February Way June JUNY Month

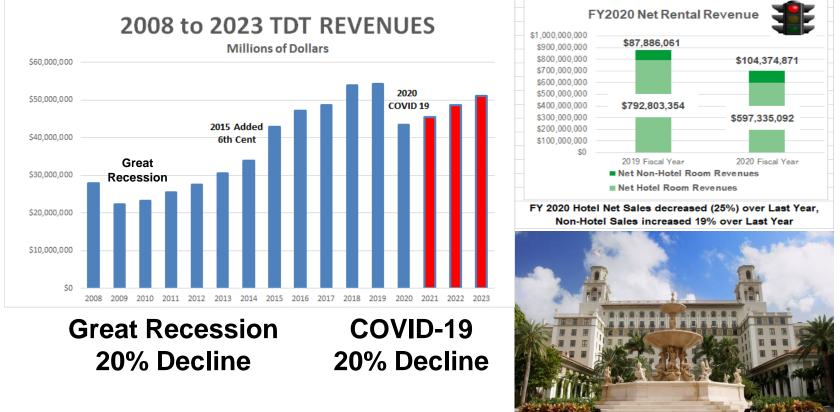
2019 2020

Economic Development CDT

10

## **Fiscal Year 2020 Results**

 Impact of the Pandemic Recession will recover over the next 24 to 36 months. The downturn revenue collections was equal to that of the "Great Recession" decreasing by (20%) over Fiscal Year 2019.



**Strategies:** 

- Promote Health and Safety of the Palm Beaches highlighting our Beaches, Environmental areas and recreational/parks open spaces.
- The Leisure Traveler will drive the recovery. Sports Tourism will recover quicker than our Groups and Meetings/Convention business.



- Slower recovery in cultural venues and attractions which rely on performing arts venues, indoors and with capacity constraints.
- Partner with private sector business to develop eco and sporting event amenities in County parks, existing venues and natural lands.

## **Metrics**

- Tourist Development Tax (Bed Tax) collections
- Annual Leisure, Groups & Meeting & Sports tourism visitors
- Annual PBC Convention Center Hotel Room night bookings
- Annual Sports Tourism Hotel Room nights actualized
- Eco tourism visitor growth year over year

Each Tourist Development Council Agency has 6 to 8 Performance Metrics monitored by TDC.



# Goal 2: A stable and diversified economic base that maximizes jobs for County residents

## **Reentry Employment Programs**


- Innovations in Reentry Initiatives (IRI)
  - Grant Funded by Bureau of Justice
  - Partner with FAU for 3-year period
  - Targets 120 participants at med-high risk & less job ready
  - Provides transitional jobs coupled with Cognitive Behavior Intervention
- Transitional Jobs Program
  - Funded through the FL Dept. of Corrections contract
  - For individuals actively participating in Cognitive Behavioral Intervention
  - Serves as a sustainability plan for when IRI funds end
- Reentry Employment & Education Subcommittee
  - Chaired by CareerSource offering resources including: Soft Skills Training

**Placement assistance** 

Access to transitional jobs

#### Before and after of program participants' renovations





# Goal 2: A stable and diversified economic base that maximizes jobs for County residents

## **Family Self-Sufficiency Program**

- Mission: to remove barriers & create income opportunities for low income individuals to become more self-sufficient.
  - Educating the community about program & services at health & job fairs
  - Offering support & vocational training that assist with obtaining employment
  - **Providing case management services to participants**

**117** households showed increased self-sufficiency

- 85 clients credentialed or certified
- 32 adults obtained living wage employment
- 90 unemployment participants assisted
- 25 obtained jobs over the living wage
- 65 obtained jobs below the living wage

Commissioner Mack Bernard has officially declared October as Poverty Awareness Month in Palm Beach County!

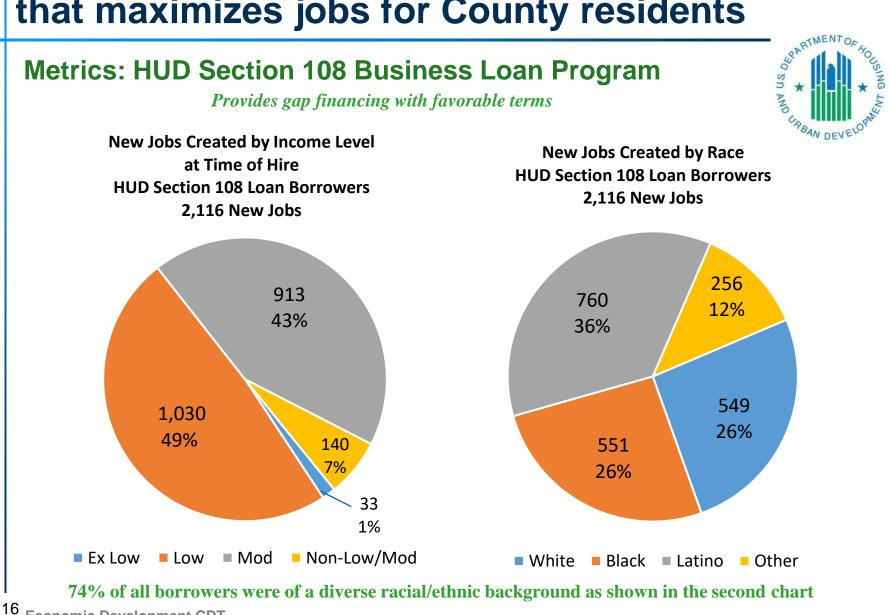




Vocational Training and community outreach

Economic Development CDT

15



# Goal 2: A stable and diversified economic base that maximizes jobs for County residents

## **Strategies:**

- Collaborate efforts with OEBO, HES, Libraries, Purchasing and other departments to provide entrepreneurial and small business education and distribution of materials to local business owners
- Market programs and services to encourage local Small/Minority/Women Business Enterprises (S/M/WBEs) to become certified with the County
- Create targeted outreach to decrease the number of waivers granted for the procurement of goods and services
- Continue to develop virtual programing to provide education and technical assistance to promote opportunities for S/M/WBEs







Women's Small Business Month

## **Metrics:**

- Number of businesses provided with technical assistance through HES, OEBO, and economic development partners
- Number of small businesses certified/recertified
- Number of contracts awarded to S/M/WBEs
- Dollar volume of contracts awarded to S/M/WBEs
- Number of OEBO outreach events to local entrepreneurs and S/M/WBEs





PBC provides technical assistance to businesses & entrepreneurs including credit repair, loans or grants, information on federal and state programs, guidance on the Palm Beach County Interactive, introductions to cities and other partners, how to build a business plan and how to apply for licenses.

You name it, we support our small businesses! Center Technical Assistance Provided to Businesses 18,000 15,834 16,000 Partners OEBO HES 14,000 12,000 11,547 10.000 8,000 4,539 3,820 6.000 686 3,069 391 4,000 88 2,596 1,240 2,237 1,153 2,000 1,828 2,189 1,616 1,691 TECH RUNWAY Florida Atlantic University 2017 2018 2019 2020










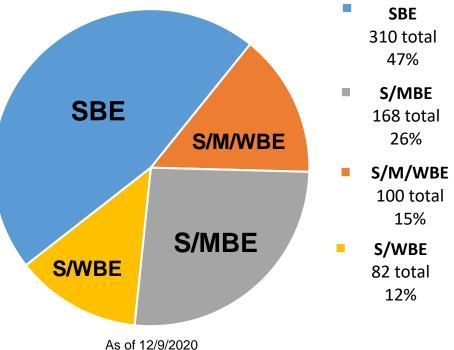
<sup>19</sup> Economic Development CDT

### **Certified business have the opportunity to do business with PBC**


#### Current SBE Certifications by Certification Type 660 Total Certified Vendors



State of Black Business



SBE – Small Business Enterprise WBE – Women Business Enterprise MBE – Minority Business Enterprise M/WBE – Minority/Women Business Enterprise



<sup>21</sup> Economic Development CDT

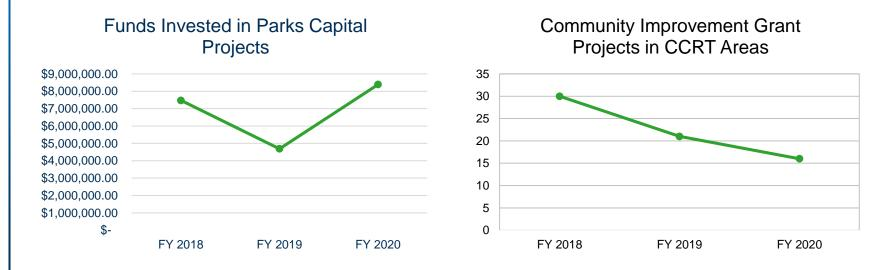
## **Strategies:**

- Work with stakeholders to complete the Parks and Recreation Department Vision 2040 proposed masterplan and identify communities in need of additional parks and recreation locations and services
- Continue collaborating with the Office of Community Revitalization in developing Park locations and amenities in Park deserts and CCRT (Countywide Community Revitalization Team) communities
- Work with local communities and other departments to promote and increase the number of community improvement projects and invest in neighborhood sustainability



## **Metrics**

- Number of Transit Oriented Development projects
  - There are currently 6 stations and 8 additional stations planned
- Number of Community Improvement Projects in Community Revitalization Team (CCRT) areas
- Funds invested in Parks Capital Projects



#### Parks & Recreation - Belvedere Heights Park

- Playground Renovations
- Funded by Department of Housing and Economic Sustainability using a Community Development Grant
- Maintenance funded by Office of Community Revitalization.
- Completed Spring 2020

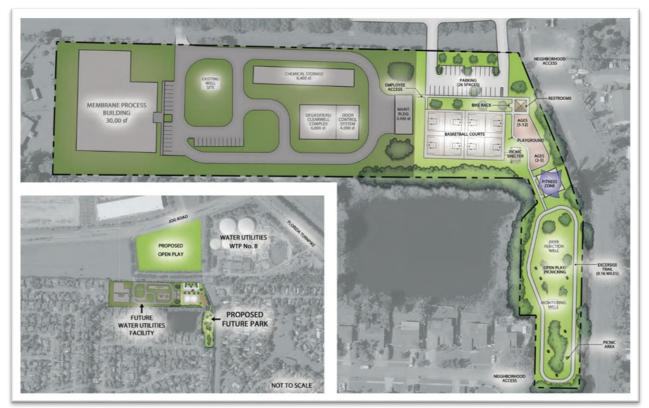






#### **Parks and Recreation & Water Utilities Collaboration**

• Future Paulette Burdick Park at WUD Plant #8



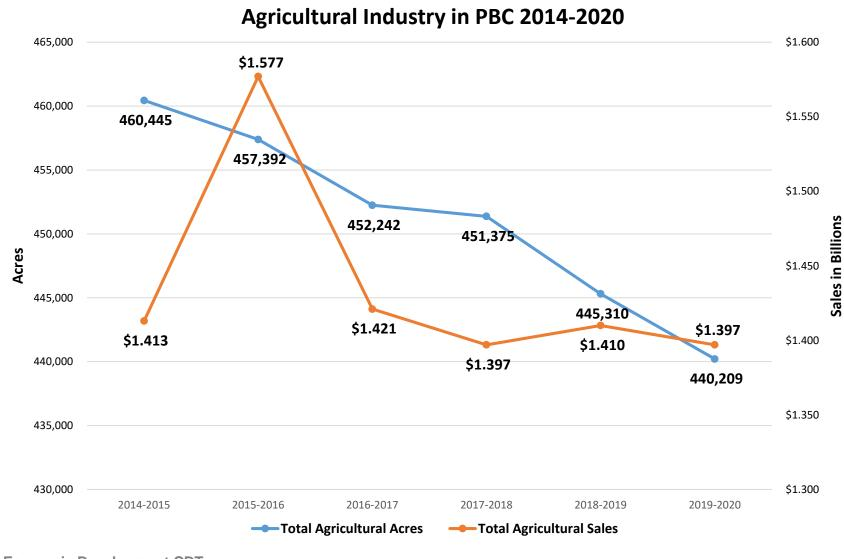
• Planning, design and specifications Winter 2020  Sales Tax Funding, FRDAP grant application submitted Oct. 2020

## Goal 5: Support and Promote a Viable and Diverse Agricultural Industry

#### **PBC Agriculture Background**

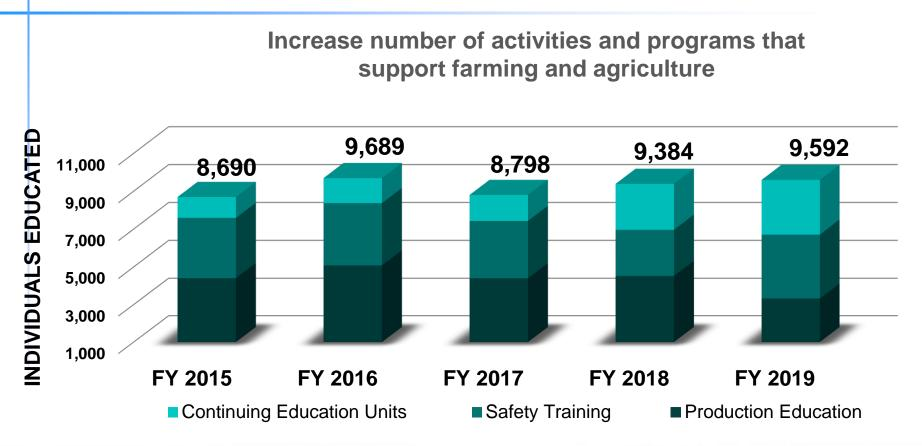
- PBC agricultural receipts exceed all counties east of the Mississippi River
- 2019 to 2020 PBC agricultural sales = \$1.39 billion
- PBC gross agriculture acreage is ~440,000 with sugarcane accounting for over 80% of the agriculture acreage
- PBC leads the nation for sugarcane and fresh sweet corn production
- PBC leads Florida in sweet peppers, lettuce, specialty leaf, rice, radishes, cucumbers, celery, eggplant, herbs, and sod

## Goal 5: Support and Promote a Viable and **Diverse Agricultural Industry**



#### elopment CDT

# Goal 5: Support and Promote a Viable and Diverse Agricultural Industry



In FY20, The County delivered educational outreach to 4,975 clients while also delivering 3,182 CEUs to support state-required licenses and certifications, including Green-Industry Best Management Practices, Restricted Use Pesticides, and Worker Protection Standards.

# **Goal 5: Support and Promote a Viable and Diverse Agricultural Industry**

## **Additional Strategies:**

- Research hydroponically grown high-value crops
- Promote spin-off industries complementary to agricultural production
- Identify locations for additional equestrian disciplines
- Investigate options to develop Agro-tourism locations under current zoning alternatives







# Goal 6: Enhance & expand opportunities for paid and unpaid student and apprenticeship programs

## **Strategies**

- Continue to formalize the process for recruiting and hiring interns and apprentices in all departments
- Update and expand online information hub for Department programs
- Evaluate methods to incentivize County partners to invest in apprenticeship and internship programs







**Internship Appreciation Day!** 

<sup>30</sup> Economic Development CD<sup>-</sup>

# Goal 6: Enhance & expand opportunities for paid and unpaid student and apprenticeship programs

#### **Metrics:**

- 400+ student positions budgeted
  - 295 currently filled
  - 14% categorized as professional, para professional and technician
  - 86% categorized in service maintenance and clerical
- 12 Apprenticeship positions budgeted
  - 8 currently filled
  - Positions include Utility Plant Operator, Apprentice III, Construction Plans Examiner (WUD, Engineering, PZB)









- Continue to develop and refine strategies to address the County's goals for Economic Development based on the changing climate
- Continue to evaluate metric outcomes to determine effectiveness of strategies
- Continue to integrate strategies and metrics for businesses to identify economic opportunities associated with resilient investments

