**Palm Beach County, FL Budget in Brief** Fiscal Year 2020

### Palm Beach County Principal Officials

### **Board of County Commissioners:**



**Top row from left to right:** Robert S. Weinroth (District 4), Hal R. Valeche (District 1), Mary Lou Berger (District 5), and Gregg K. Weiss (District 2)

Bottom row from left to right: Dave Kerner (Vice Mayor, District 3), Mack Bernard (Mayor, District 7), and Melissa McKinlay (District 6)

### **Constitutional Officers:**

Sharon R. Bock, Clerk & Comptroller Wendy Sartory Link Supervisor of Elections

Anne M. Gannon,

Tax Collector

Ric L. Bradshaw,

**Dorothy Jacks,** Property Appraiser Sheriff

### **Appointed Officials:**

Verdenia C. Baker, County Administrator

Denise Nieman, County Attorney

Joseph Bergeron, Internal Auditor

### Office of Financial Management and Budget:

Sherry Brown, OFMB Director

Lisa Pontius, Budget Director

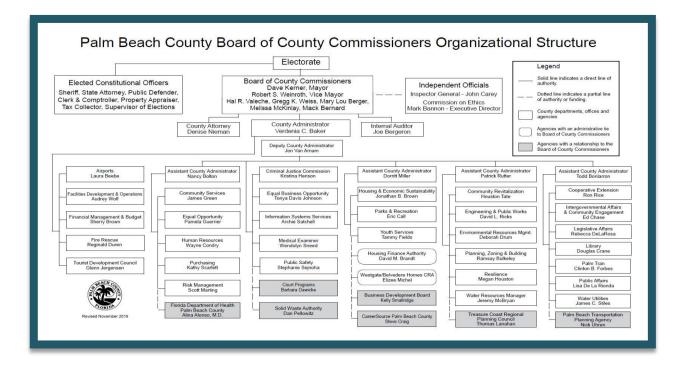
Robyn Lawrence, Assistant Budget Director

#### Form of Government

Palm Beach County became a "Home Rule" Charter County on January 1, 1985. This "Home Rule" allows residents, through their elected commissioners, greater independence in determining how their County government will function and what services it will provide.

#### Legislative Branch - Board of County Commissioners

- \* Serve a four-year term; as elected by voters within the district they reside.
- \* Adopt ordinances and resolutions to establish programs that protect and maintain the health, safety, and welfare of County residents.
- \* Appoint the County Administrator, who implements Board-approved programs and manages the day-today operations of County government.




#### Other Branches of Government

- \* The Clerk and Comptroller, Property Appraiser, Sheriff, Supervisor of Elections, Public Defender, State Attorney, and Tax Collector are the County Officials other than the County Commissioners, who are elected by the voters.
- \* The Palm Beach County School System is governed by a non-partisan elected School Board and operates under the direction of a School Board-Appointed Superintendent. The County Commission has no jurisdiction over the School Board.
- \* The South Florida Water Management District, Children's Services Council, Health Care District, Drainage Districts, Inlet Districts, and municipalities within the County are also not under the authority of the Board of County Commissioners.

## **Fact Sheet**

### **About Palm Beach County**

- Largest in area of Florida's 67 counties.
- 70 miles north of Miami and 150 miles south of Orlando
- Population 1,447,857
- Median Age 43.54
- Median Household Income \$63,869
- Average Household Size 2.69
- Municipalities 39
- Registered Voters 967,242
- Form of Government Commission County Administrator





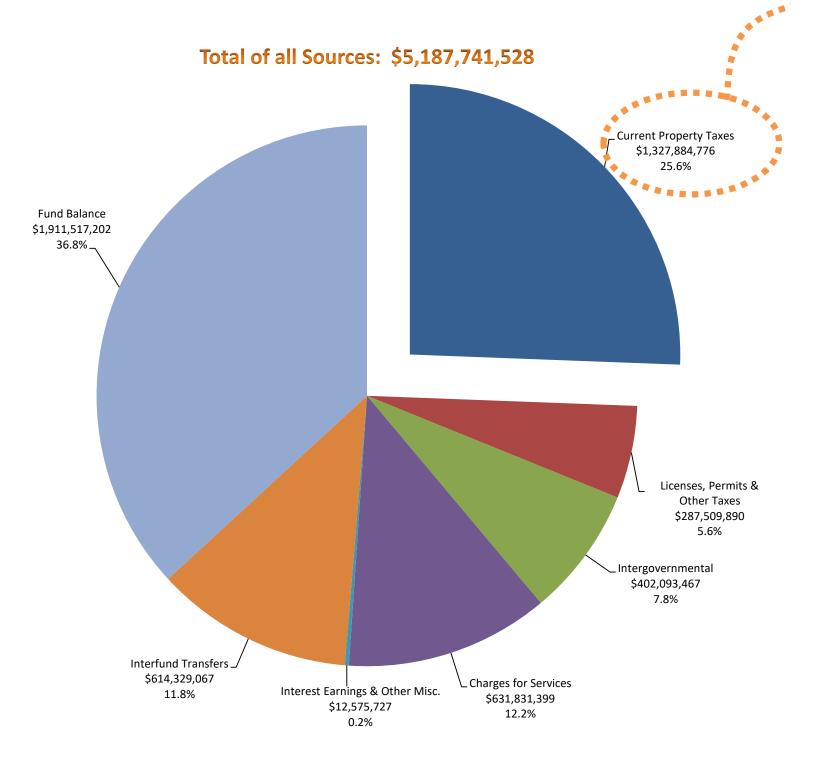
Golf Course	5 201 - 5
Exercise/Fitness Trails	- en <b>11</b>
Marina	-1 -1
Playground Sites	102
Parks	86
Water / Splash Parks / Pools	11
Dog Parks	4
Museum	1
Community / Civic Centers	4
Rec Centers	4
Nature Centers	3
Equestrian Parks	5
Beaches	16
Campgrounds	3
Amphitheaters	3
	and the second second

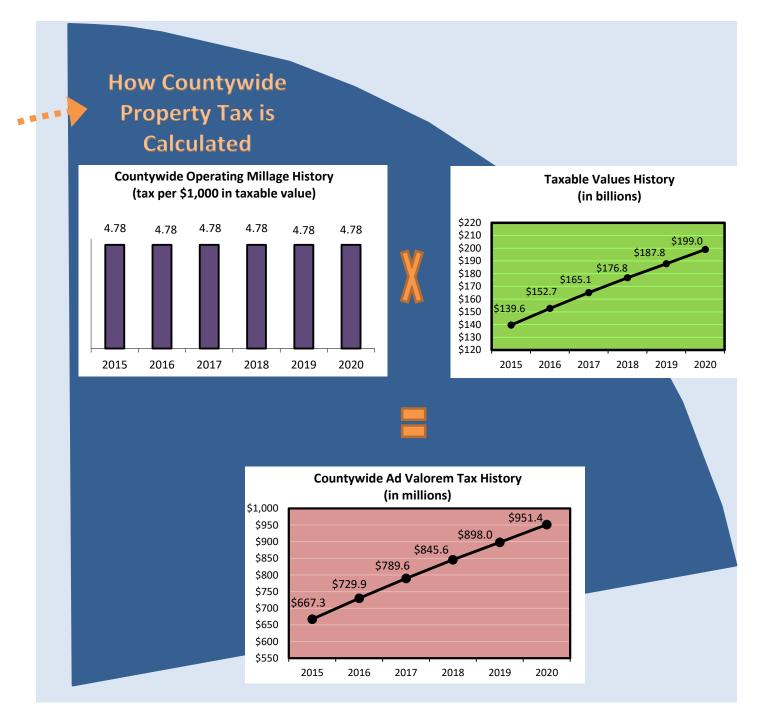
### **Budget Facts**

Budget	The budget is a plan for the accomplishment of goals and objectives within progra- identified as being necessary to the purpose of Palm Beach County government.						
Basis for Budgeting	5 5	ied accrual basis of accounting, including proprietary ey are measurable and available for use during the n the period the liabilities are incurred.					
Fiscal Year	Palm Beach County's budget is based o from October 1, 2019 through Septemb	n a fiscal, rather than calendar year. Thus FY 2020 is per 30, 2020.					
Budget Development Strategy	Maintain service levels while attemptin implementation of efficiencies and priv	g not to increase expenses through the atization efforts.					
	Although not exclusive, the following is	a list of priorities for FY 2020					
	Economic Development	<ul> <li>Infrastructure</li> </ul>					
Short Term Goals	Environmental Protection	<ul> <li>Public Safety</li> </ul>					
	Housing and Homelessness	Substance Use and Behavioral Disorders					



Where the Money Comes From





Taxing District	Millage Rate	\$ Generated
Countywide	4.7815	951,376,856
Countywide Voted Debt	0.0765	15,237,865
Countywide Millage Subtotal	4.8580	
Library District	0.5491	57,921,453
Library District Voted Debt	0.0379	3,997,857
Library Millage Subtotal	0.5870	
Fire Rescue:		
Main MSTU	3.4581	277,582,505
Jupiter MSTU	1.9097	21,768,240
		1,327,884,776

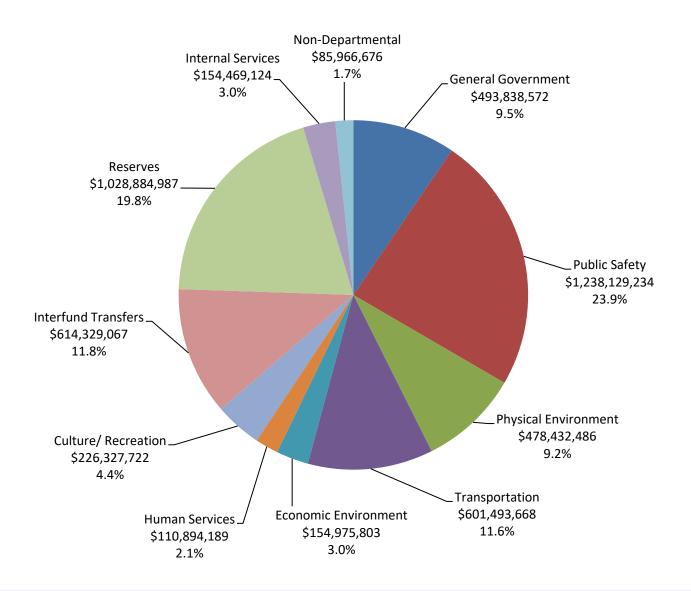
A property owner with property assessed at \$150,000 and a homestead exemption of \$50,000 will pay the Countywide millage on \$100,000 of taxable value, calculated by the following formula:

(Assessed Value Homestead Exemption) divided by 1,000 x Millage Rate = Property Tax

(\$150,000 - 50,000) / 1,000 x 4.8580 = \$485.80

## **Expenses:**

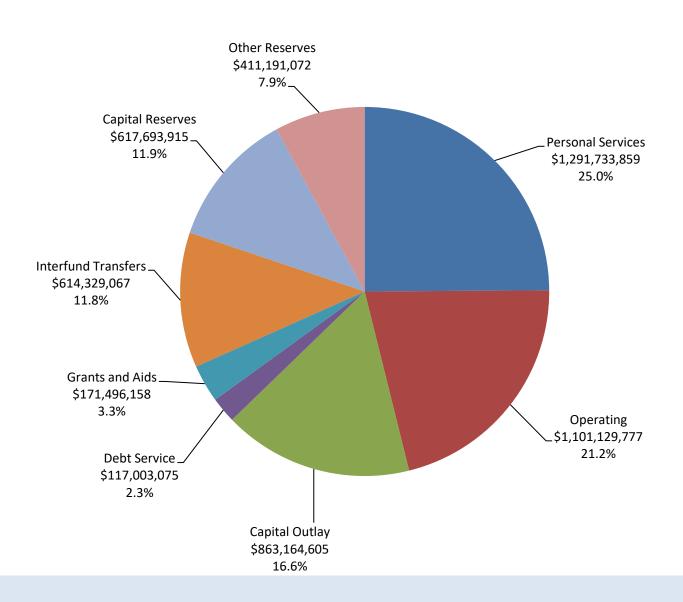
### By Type



- General Government For the benefit of the public and governmental body
- Public Safety For the safety and security of the public, includes transfer to the Sheriff's Office
- Physical Environment To achieve a satisfactory living environment for the community
- Transportation For developing and improving the flow of vehicles, travelers, and pedestrians
- Economic Environment For the development and improvement of the economic condition
- Human Services With the purpose of promoting the general health and well being of the community
- Culture/Recreation Provide opportunities and facilities for cultural, recreational, and educational programs
- Interfund Transfers Transferred from one County fund to another
- Reserves To provide for unseen expenses, capital projects, fund balances, and payments of principal
- Internal Services For services provided by one County agency to another
- Non-Departmental Not attributable to a specific program

# Total of **\$5,187,741,528** All Funds

### **By Category**



- Personal Services for salaries, wages, and related employee benefits
- Operating for goods and services which primarily benefit the current period
- Capital for the acquisition of or addition to fixed assets
- Debt Including principal, interest, and other debt services costs (except reserves for debt)
- Grants and Aids Grants, subsidies, and contributions to governmental agencies / private organizations
- Interfund Transfers Transferred from one County fund to another
- Capital Reserves Set aside for the purpose of meeting future expenses for capital projects
- Other Reserves For cash carry forward, contingencies, specific operations, and debt service

### FY 2020 Summary of Departmental Tax Equivalent Funding

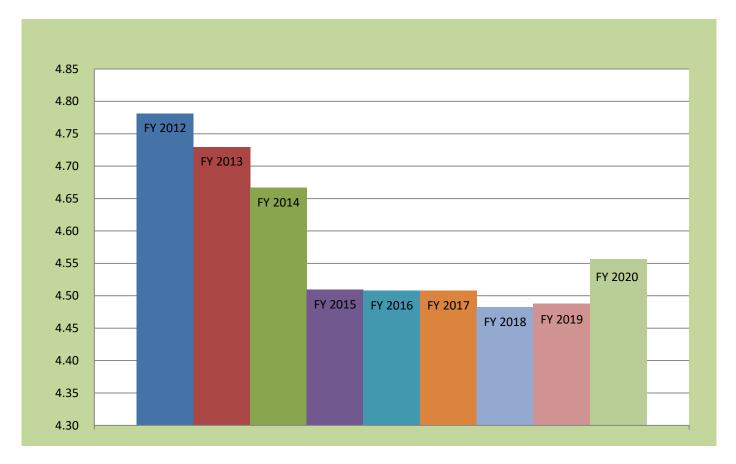
Countra ida Donastroanta	A		Department Generated	N	let Property	Desitions
Countywide Departments	Ар	propriation	Revenue		Taxes	Positions
Community Services	\$	41,800,892	\$ 18,824,345	\$	22,976,547	167
County Administration		2,621,117	362,788		2,258,329	13
County Attorney		5,847,397	2,666,100		3,181,297	42
County Commission		3,627,662	-		3,627,662	27
County Cooperative Extension		3,052,104	384,089		2,668,015	31
Engineering & Public Works		62,022,511	15,471,809		46,550,702	465
Environmental Resources Management		41,232,776	24,770,784		16,461,992	127
Facilities Development & Operations		45,580,992	3,286,748		42,294,244	326
Fire Rescue-Dispatch/Drowning Prevention		12,384,572	-		12,384,572	2
Housing & Economic Sustainability		66,468,511	61,236,752		5,231,759	58
Human Resources		3,396,282	-		3,396,282	34
Information System Services		33,985,062	9,081,683		24,903,379	213
Internal Auditor		1,181,702	-		1,181,702	9
Legislative Affairs		489,016	-		489,016	3
Medical Examiner		4,839,218	388,000		4,451,218	26
Office of Financial Management & Budget		4,184,413	485,116		3,699,297	33
Palm Tran		150,020,462	73,331,885		76,688,577	629
Parks & Recreation		77,939,634	22,869,112		55,070,522	590
Planning & Zoning		21,158,838	12,310,029		8,848,809	159
Public Affairs		5,576,895	674,644		4,902,251	44
Public Safety		39,958,236	20,927,532		19,030,704	267
Purchasing		4,258,974	1,610		4,257,364	45
Risk Management		131,539,690	131,170,754		368,936	30
Youth Services		14,734,239	1,067,877		13,666,362	88
Non-Departmental:						
Criminal Justice Commission		3,218,409	 2,467,992		750,417	11
Office of Community Revitalization		2,627,585	 1,490,418		1,137,167	7
Office of Equal Opportunity		1,145,202	 331,620		813,582	12
Office of Resilience		433,085	 154,023		279,062	3
Office of Equal Business Opportunity		1,271,029	3,500		1,267,529	12
Total BCC Ad Valorem Funded	\$	786,596,505	\$ 403,759,210	\$	382,837,295	3,473

Other Agencies		Appropriation		Department Generated Revenue	I	Net Property Taxes	Positions
Airports	\$	103,105,827	\$	103,105,827	\$	-	161
Building Division - PZB		76,368,838		76,368,838		-	179
County Library		68,435,678		10,514,225		57,921,453	448
Fire Rescue - Main MSTU		453,269,491		175,686,986		277,582,505	1,489
Fleet Management		60,867,642		60,867,642		-	59
Jupiter Fire Rescue MSTU		21,006,080		(762,160)		21,768,240	139
Tourist Development Council		94,666,271		94,666,271		-	5
Water Utilities		207,516,793		207,516,793		-	612
Commission on Ethics		717,573		-		717,573	5
Office of Inspector General		3,478,744		1,046,953		2,431,791	27
Total Other Agencies	\$	1,089,432,937	\$	729,011,375	\$	360,421,562	3,124
Total BCC	\$	1,876,029,442	\$	1,132,770,585	\$	743,258,857	6,597
Constitutional Officers							
Clerk and Comptroller	\$	15,909,563	\$	500,000	\$	15,409,563	146
Property Appraiser	τ.	19,803,585	τ.	-	Ŧ	19,803,585	240
Sheriff's Office		725,885,630		94,648,530		631,237,100	4,289
Supervisor of Elections		17,979,707		1,000,000		16,979,707	58
Tax Collector		13,585,000		-		13,585,000	322
Total - Constitutional Officers	\$	793,163,485	\$	96,148,530	\$	697,014,955	5,055
Judicial							
Court Administration	\$	2,550,025	\$	403,650	\$	2,146,375	17
Court Related Information Technology		4,843,356		2,375,000	····	2,468,356	17
Law Library		515,768		515,768		-	5
Public Defender		269,173		-		269,173	0
State Attorney		435,879		-		435,879	0
Total - Judicial	\$	8,614,201	\$	3,294,418	\$	5,319,783	39
Other							
Community Redevelopment Agencies	\$	45,399,799	\$	-	\$	45,399,799	0
Financially Asstd Agencies/ County Sponsored		13,299,507		-		13,299,507	0
General Government		7,744,981		100,000		7,644,981	0
General Government - Indirect Cost Centers		(22,680,260)		-		(22,680,260)	0
Health Care District		15,000,000		-		15,000,000	0
Other County Funded Programs**		21,985,960		_		21,985,960	0
Public Health Department		2,114,162		-		2,114,162	0
Value Adjustment Board		655,000		270,000		385,000	0
Total - Other	\$	83,519,149	\$	370,000	\$	83,149,149	-
Grand Total		2,761,326,277		1,232,583,533	1	,528,742,744	11,691

\*\* Other County Funded Programs includes the Tri-Rail extension operating deficit, RTA funding, County culture program, Pahokee recreation facility, and the Department of Juvenile Justice pre-disposition costs.

# Employees per Population

Because personnel costs are a major portion of the County's operating budget, changes in the number of employees per 1,000 population have a direct relationship to the cost of providing services. A decrease in employees per 1,000 population indicates the County is either becoming more efficient and/or service levels are decreasing.



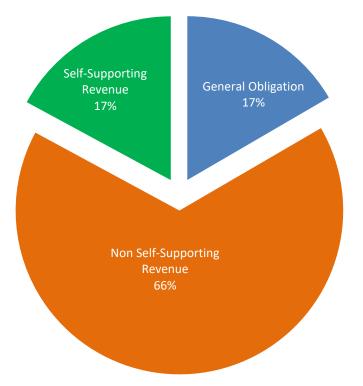
	Total BCC Employees	County Population	Employees per 1,000 population
FY 2012	6,339	1,325,758	4.78
FY 2013	6,316	1,335,415	4.73
FY 2014	6,280	1,345,652	4.67
FY 2015	6,134	1,360,238	4.51
FY 2016	6,214	1,378,417	4.51
FY 2017	6,274	1,391,741	4.51
FY 2018	6,339	1,414,144	4.48
FY 2019	6,433	1,433,417	4.49
FY 2020	6,597	1,447,857	4.56

\* Information on this page regarding population is from Bureau of Economic and Business Research

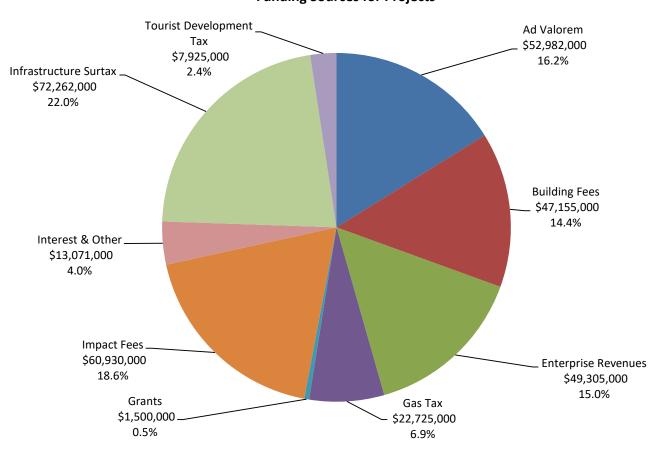
# **Debt Service**

Fiscal Year	Gene	eral Obligation	Non Self- Supporting Revenue	Se	elf-Supporting Revenue	То	tal County Debt
2020	\$	19,083,619	\$ 76,167,025	\$	19,655,214	\$	114,905,858
2021		10,898,500	74,343,468		17,373,596		102,615,563
2022		10,895,900	73,099,308		17,371,971		101,367,178
2023		10,894,000	73,025,981		17,363,970		101,283,951
2024		6,956,800	66,419,120		17,357,921		90,733,840
2025		6,960,450	66,317,193		17,358,421		90,636,064
Future		3,450,500	478,647,291		204,364,437		686,462,228
Total	\$	69,139,769	\$ 908,019,384	\$	310,845,528	\$	1,288,004,682

### FY 2020 Payments



# FY 2020 Capital Projects



**Funding Sources for Projects** 

Project Funding by Department								
Engineering and Public Works	\$	18,892,000						
Facilities Development and Operations		63,836,000						
Information Systems Services		6,500,000						
Miscellaneous/ Non-Department		4,876,000						
Total General Government Projects	\$	94,104,000						
Building Division (PZB)	\$	47,155,000						
County Library		1,792,000						
Environmental Resources Management		6,975,000						
Fire Resuce		14,240,000						
Five Year Road Program		80,251,000						
Parks and Recreation		34,033,000						
Total Tax Supported Departments	\$	278,550,000						
Airports	\$	16,926,000						
Water Utilities		32,379,000						
Total Enterprise funds	\$	49,305,000						
Total CIP	\$	327,855,000						

#### **COVER PHOTO**

This photograph was taken by Debbie Sandler of Mounts Botanical Garden of Palm Beach County. Debbie was able to capture this beautiful image of the Garden's Stickwork masterpiece in the late afternoon after all the visitors were gone. Despite the overcast day, there was just enough sun to gently light the sculpture from the west side. Named "Cutting Corners" and designed by internationally acclaimed artist, Patrick Dougherty, the sculpture is located in the Great Lawn area and has five interlocking structures. It was created from 30,000 pounds of willow during a three-week community build that engaged 100 volunteers. Completed on January 26, 2019, this massive sculpture beckons visitors to wander through, admire and become part of a living art experience!

