Palm Beach County, FL FY 2023 Budget Projections

Board Workshop November 23, 2021

ATATALA MATATATATA

FY 2023 Budget Calendar

Important Dates									
Budget and Strategic Priority Workshop	November 23, 2021								
Departments Start Budget Development	January 2022								
Budgets due to OFMB	Mid-March								
Management Team Meeting	Мау								
Initial Budget Workshop	June 14, 2022								
Board Sets Millage Rate	July 12, 2022								
1 st Public Hearing	September 13, 2022								
2 nd Public Hearing	September 20, 2022								



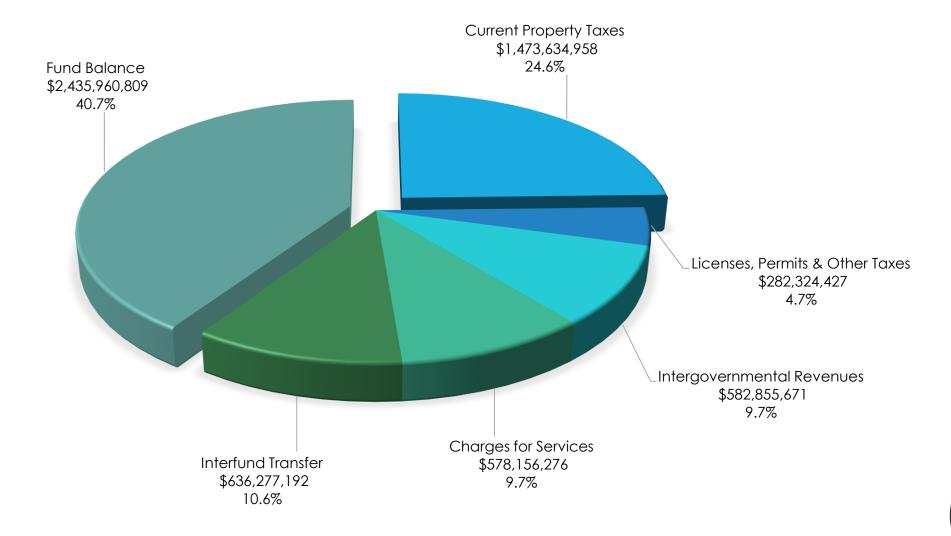
FY 2022 Budget Highlights

- Millage Rate 4.7815 flat for 11 consecutive years
- Total Gross Budget is \$6.0 Billion, of which \$1.7 Billion is the General Fund
- General Fund appropriated reserves are \$189.7 million, up \$14.0 million over FY 2021
- Phase 2 of Evergreen Compensation Study included and implemented on October 1, 2021
- Included \$75,000 for the Community ID Program



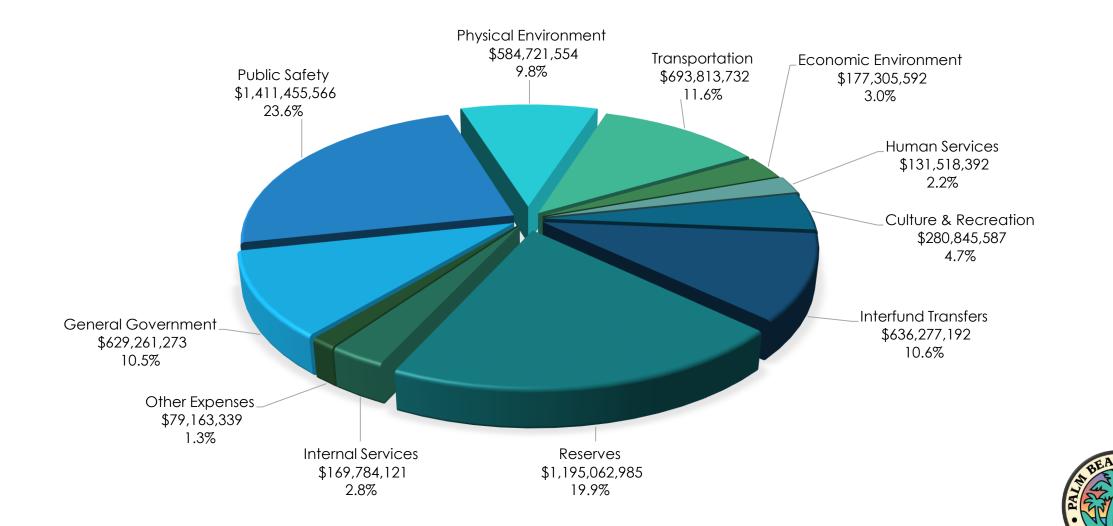
FY 2022 Sources of Funds by Category

Total Budget - \$5,989,209,333





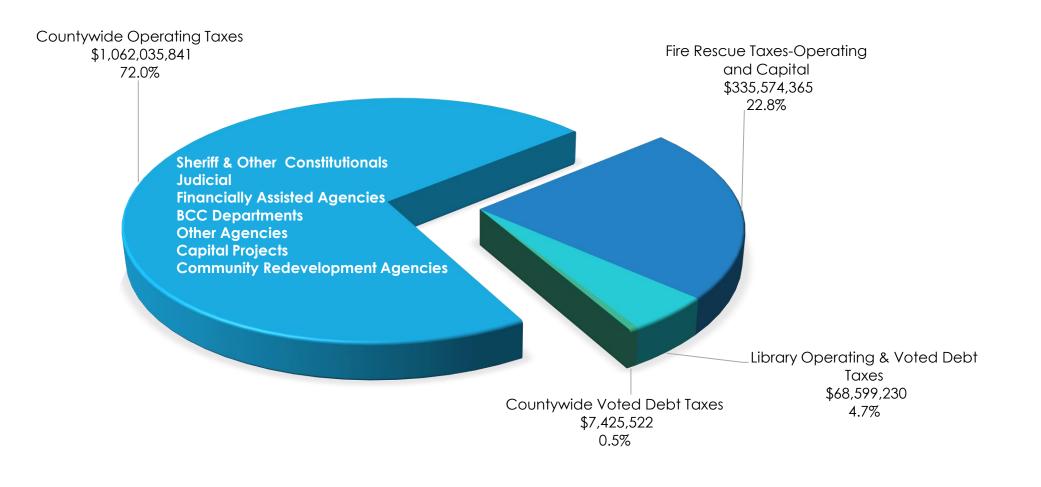
FY 2022 Total Appropriation Budget Total Budget - \$5,989,209,333



5

FY 2022 Proposed Property Taxes

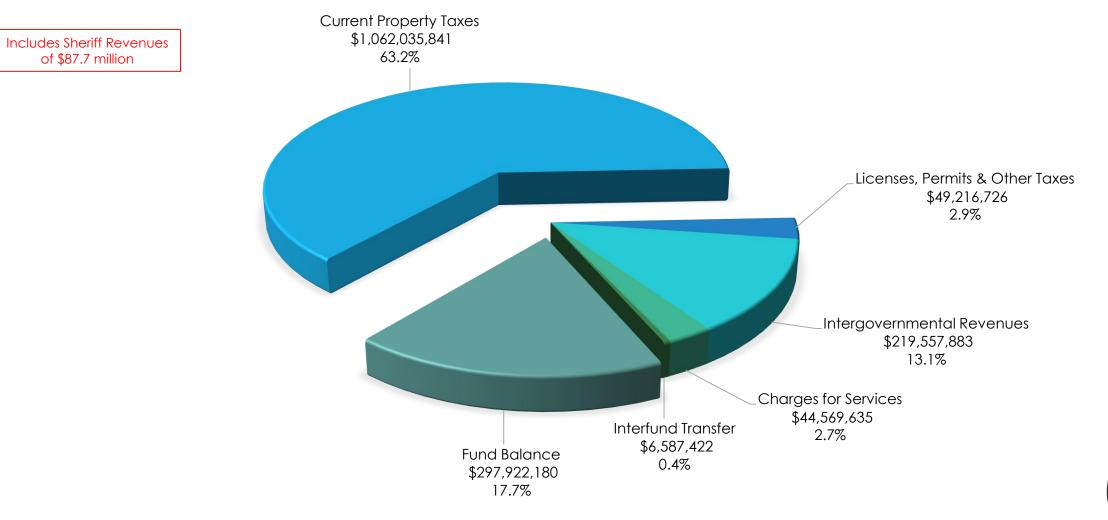
Total Property Taxes - \$1,473,634,958





FY 2022 General Fund Revenues by Category

Total General Fund Budget - \$1,679,889,687

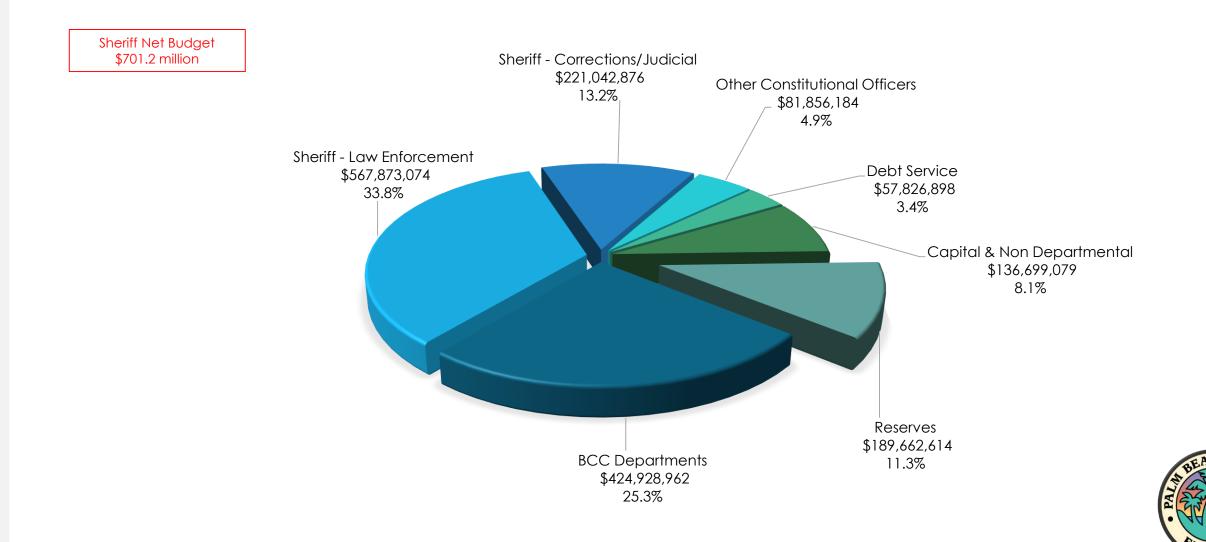




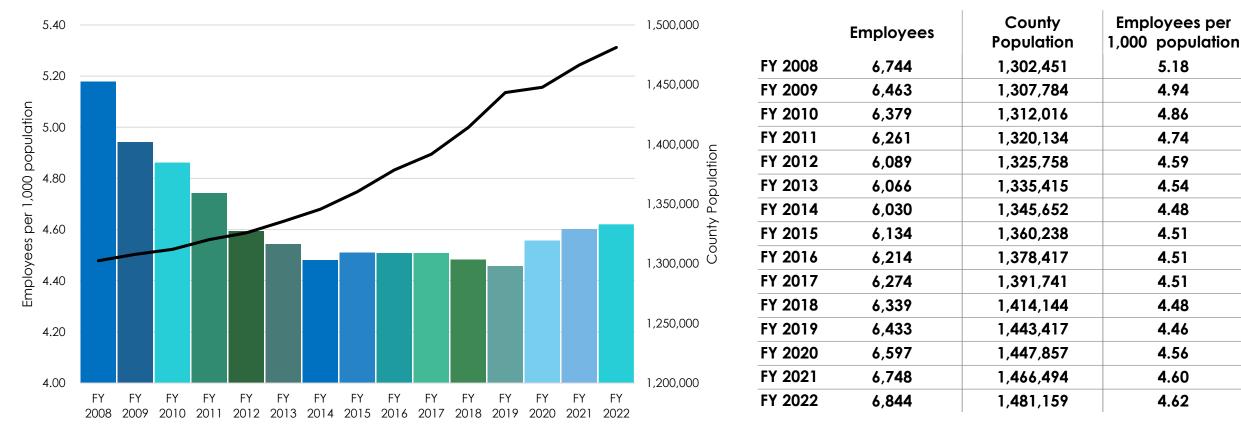
7

FY 2022 General Expenses by Function

Total General Fund Budget - \$1,679,889,687



Employees per 1,000 Population*





FY 2023 Budget Additional Considerations

- Phase 3 of Evergreen Compensation Study is approximately \$3 million
- Affordable/Workforce Housing
- Continue to build CIP
- Continue to build reserves



10



FY 2022 – FY 2026 Projection

General Fund

	FY 2022 Adopted Budget		FY	2023 Projected Budget	FY	2024 Projected Budget	FY	2025 Projected Budget	FY 2026 Projected Budget \$ 262,331,566,248		
Property Values*		222,113,529,357	\$:	233,221,105,530	\$:	242,543,890,023	\$	252,242,321,527			
Revenues											
Ad Valorem Taxes at current rate of 4.7815	\$	1,062,035,841	\$	1,115,146,716	\$	1,159,723,610	\$	1,206,096,660	\$	1,254,338,384	
Major Revenue		241,464,000		246,293,280		251,219,146		256,243,529		261,368,399	
Sheriff Revenue		87,709,965		88,587,065		90,358,806		92,165,982		94,009,302	
BCC Dept. Revenue		45,541,091		45,996,502		46,916,432		47,854,761		48,811,856	
Balance Brought Forward		297,922,180		300,922,180		303,922,180		306,922,180		309,922,180	
Other Revenues		17,749,707		18,007,604		18,270,660		18,538,976		18,812,659	
Statutory Reserve		(72,533,097)		(76,228,041)		(78,514,882)		(80,870,329)		(83,296,439)	
Total Net Revenue at Simple Majority Vote	\$	1,679,889,687	\$	1,738,725,306	\$	1,791,895,951	\$	1,846,951,759	\$	1,903,966,341	
Appropriations											
Sheriff	\$	773,695,772	\$	800,775,124	\$	828,802,253	\$	857,810,332	\$	887,833,694	
Sheriff - Carryforward		15,220,178		0		0		0		0	
Total Sheriff	\$	788,915,950	\$	800,775,124	\$	828,802,253	\$	857,810,332	\$	887,833,694	
BCC Departments		424,928,962		449,801,476		465,544,527		481,838,586		498,702,936	
Other Constitutional Officers		73,201,926		75,763,993		78,415,733		81,160,284		84,000,894	
Judicial		8,654,258		8,957,157		9,270,658		9,595,131		9,930,960	
Non Departmental		95,724,079		105,296,487		115,826,136		127,408,749		140,149,624	
Capital		40,975,000		42,409,125		43,893,444		45,429,715		47,019,755	
Reserves - Undesignated		189,662,614		209,662,614		225,407,298		226,051,851		226,625,741	
Debt Service (excludes voted)		57,826,898		58,243,558		51,636,349		51,567,336		39,571,825	
Total Appropriations	\$	1,679,889,687	\$	1,750,909,534	\$	1,818,796,399	\$	1,880,861,984	\$	1,933,835,429	
Projected Shortfall at Simple Majority Vote Projected Shortfall Current Millage 4.7815			\$ \$	(21,876,140) (12,184,228)	\$ \$	(46,204,611) (26,900,448)	\$ \$	2,749,441 (33,910,225)	\$ \$	9,286,537 (29,869,088)	
Current Millage Millage MM Rate with Simple Majority Vote MM Rate with Super Majority Vote		4.7815		4.7815 4.6877 5.1565		4.7815 4.5910 5.0501		4.7815 4.7924 5.2716		4.7815 4.8169 5.2986	

Assumes 5% increase in Property Values in FY 2023 and 4% each year after



FY 2022 – FY 2026 Projection

Fire Rescue

	FY	2022 Adopted Budget	FY 2023 Projected Budget		FY 2	2024 Projected Budget	FY 2	2025 Projected Budget	FY 2026 Projected Budget	
Property Values*	\$ 90,580,092,602		\$ 95,109,097,232		\$ 98,913,461,121		\$ 102,869,999,566		\$ 106,984,799,549	
Revenues										
Ad Valorem Taxes at current rate of 3.4581	\$	313,235,018	\$	328,896,769	\$	342,052,640	\$	355,734,746	\$	369,964,135
Other Revenue and Receipts		41,956,305		42,795,431		43,651,340		44,524,367		45,414,854
Interfund Transfers		33,840,940		34,517,759		35,208,114		35,912,276		36,630,522
Balance Brought Forward		133,623,348		120,267,986		121,681,465		121,158,554		118,940,369
Statutory Reserve		(17,759,567)		(18,584,610)		(19,285,199)		(20,012,956)		(20,768,949)
Total Net Revenue at Simple Majority Vote	\$	504,896,044	\$	507,893,335	\$	523,308,360	\$	537,316,987	\$	550,180,931
Appropriations										
Personal Services - Base Positions	\$	295,520,720	\$	307,246,823	\$	323,049,227	\$	339,490,103	\$	374,523,287
Personal Services - New Positions		2,473,722		4,784,201		4,934,169		5,089,202		5,414,158
Operating Expenses		48,704,537		50,165,673		51,670,643		53,220,762		54,817,385
Capital Outlay		24,870,847		16,618,000		17,351,631		17,237,239		22,542,385
Transfers Out - LTD		922,810		1,360,911		1,497,002		1,497,002		1,541,912
Transfers Out - Capital Projects		23,368,000		18,000,000		16,000,000		15,185,000		15,944,250
Transfers Out - Aviation Battalion		286,717		295,319		304,179		313,304		322,703
Transfers Out - 800 MHz		568,627		585,686		603,257		621,355		639,996
Reserves		105,714,313		106,771,456		107,839,171		108,917,563		112,185,090
Other Costs/Charges		2,465,751		2,712,326		2,983,559		3,281,915		3,380,372
Total Appropriations	\$	504,896,044	\$	508,540,395	\$	526,232,838	\$	544,853,445	\$	591,311,538
Projected Shortfall at MM with Simple Majority Vote			\$	(8,616,251)	\$	(17,386,121)	\$	(8,386,678)	\$	(41,049,299)
Projected Shortfall at Current Millage 3.4581	\$	-	\$	(647,060)	\$	(2,924,478)	\$	(7,536,458)	\$	(41,130,607)
Current Millage Millage		3.4581		3.4581		3.4581		3.4581		3.4581
MM Rate with Simple Majority Vote MM Rate with Super Majority Vote				3.3699 3.7069		3.3042 3.6346		3.4494 3.7943		3.4589 3.8048
		C 1								

Assumes 5% increase in Property Values in FY 2023 and 4% each year after

FY 2022 - FY 2026 Projection

Library

	FY 2022 Adopted Budget		FY 2023 Projected Budget		FY 2024 Projected Budget		FY 2025 Projected Budget		FY 2026 Projected Budget	
Property Values*	\$ 11	7,787,140,227	\$ 123,676,497,238		\$ 128,623,557,128		\$ 133,768,499,413		\$ 139,119,239,390	
Revenues										
Ad Valorem Taxes at current rate of 0.5491	\$	64,676,919	\$	67,910,765	\$	70,627,195	\$	73,452,283	\$	76,390,374
Federal/State Grants		754,643		754,643		754,643		754,643		754,643
Other Revenues		203,046		203,046		203,046		203,046		203,046
Interest Earnings		225,000		225,000		225,000		225,000		225,000
Statutory Reserve		(3,254,578)		(3,416,941)		(3,552,762)		(3,694,016)		(3,840,921)
Balance Brought Forward		14,192,246		10,000,000		10,000,000		10,000,000		10,000,000
Total Net Revenue at Simple Majority Vote	\$	76,797,276	\$	75,676,513	\$	78,257,122	\$	80,940,956	\$	83,732,142
Appropriations										
Personal Services	\$	34,424,209	\$	35,629,056	\$	36,876,073	\$	38,166,736	\$	39,502,572
Operating Expenditures		19,064,057		19,731,299		20,421,894		21,136,660		21,876,443
Transfers		12,615,405		7,000,000		7,250,000		7,250,000		7,500,000
Capital		3,968,485		4,107,382		4,292,214		4,442,441		4,597,926
Reserves		6,725,120		9,081,182		9,390,855		9,712,915		10,047,857
Total Appropriations	\$	76,797,276	\$	75,548,919	\$	78,231,036	\$	80,708,752	\$	83,524,798
Projected Shortfall at MM with Simple Majority Vote			\$	6,272,461	s	3,239,746	\$	3,498,161	\$	3,736,104
Projected Shortfall at Current Millage 0.5491	\$	-	\$	127,594	\$	26,086	\$	232,204	\$	207,344
Current Millage Millage		0.5491		0.5491		0.5491		0.5491		0.5491
MM Rate with Simple Majority Vote				0.6014		0.5754		0.5748		0.5758
MM Rate with Super Majority Vote				0.6615		0.6329		0.6323		0.6334

Assumes 5% increase in Property Values in FY 2023 and 4% each year after





Questions/Comments