

SIX MONTH STATUS REPORT April 1, 2015 – September 30, 2015







> MISSION & RESPONSIBILITIES

- > OIG ACTIVITIES (April 1, 2015 September 30, 2015)
- > FISCAL YEAR 2015 BUDGET & STAFFING
- > LAWSUIT UPDATE
- > FY 2015 SUMMARY & HIGHLIGHTS
- > PLANS, OBJECTIVES, & INITIATIVES

OIG MISSION



- Our mission is to provide independent and objective insight, oversight, and foresight in promoting efficiency, effectiveness, and integrity in government.
- Ultimately, enhancing public trust in government.

OUR OIG APPROACH



Oversight

Holding government accountable for resources and performance

Insight

Helping good people do things better.

Promoting efficiency & effectiveness

Foresight

Looking ahead

Preventing fraud, waste, and abuse

INSPECTOR GENERAL'S RESPONSIBILITIES



Publish Audit and Investigative Reports.

Meet with Inspector General Committee every six months.

Issue an Annual Report by December 31st.





April 1, 2015 – September 30, 2015

The Office of Inspector General consists of three Divisions:

Intake & Investigations

Contract Oversight





April 1, 2015 – September 30, 2015

Intake & Investigations

Highlights



INTAKE ACTIVITIES

	Current 6 Months	Previous 6 Months	
400	Number of calls to the Office & Hotline	424	Number of calls to the Office & Hotline
182	Written Correspondences received	121	Written Correspondences received
	105 (58%) Complaints consisting of 107 Allegations of wrongdoing		86 (71%) Complaints consisting of 129 Allegations of wrongdoing
12	Correspondences led to the initiation of 6 Investigations and 6 referred to OIG Contract Oversight	10	Correspondences led to the initiation of 4 Investigations; 1 referred to OIG Audit; and 5 referred to OIG Contract Oversight
47	Public Records Requests	14	Public Records Requests



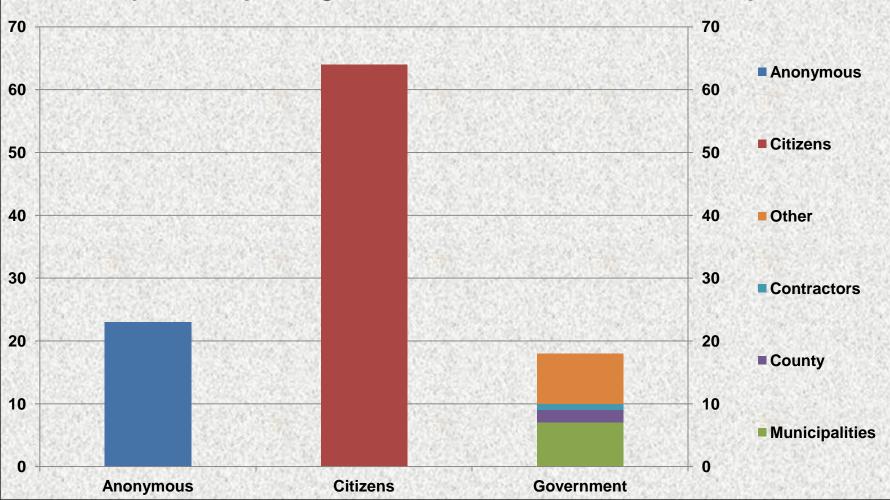
April 1, 2015 – September 30, 2015

Total Correspondences





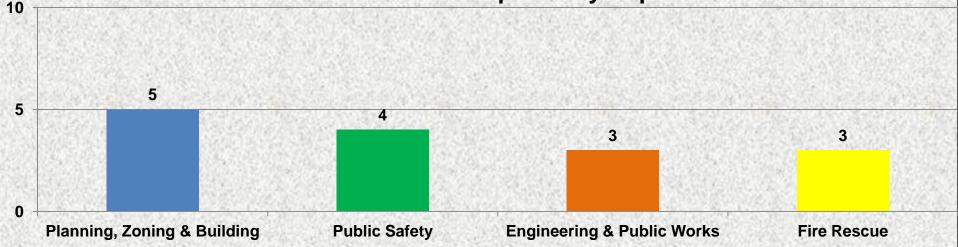
Complaint Reporting Sources – 105 of the 182 Correspondences



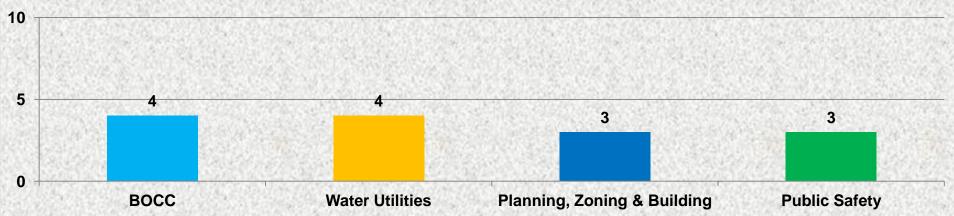


Top Correspondences Per County Department

Current 6 Months - Top County Departments



Previous 6 Months - Top County Departments





Top Correspondences Per Municipality

Top Cities		
Current 6 Months	Previous 6 Months	
Delray Beach (61)	Delray Beach (24)	
Riviera Beach (14)	Lake Worth (8)	
Loxahatchee Groves (6)	West Palm Beach (7)	
Pahokee (4)	Loxahatchee Groves (5)	
West Palm Beach (3)	Riviera Beach (5)	



33

6

4

4

Top Allegations Made

Current 6 Months		Previous 6 Months
Employee Misconduct	31	Employee Misconduct
Financial Improprieties	6	Contract Improprieties
Contract Improprieties	4	Financial Improprieties
Public Records	2	Theft



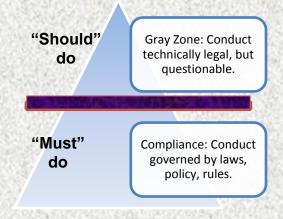
Investigative Activities	Current 6 Months	Previous 6 Months
Investigations Initiated (including Management Reviews)	15	9
Self Initiated Preliminary Inquiries	6	N/A
Cases Initiated by OIG (Audit & Investigations) – Referred to PCU for Criminal Prosecution	1	6
Issued Reports	2	1
Corrective Actions/Recommendations Made	5	3
Corrective Actions/Recommendations Accepted	5	0



Investigation #2014-0009 Palm Beach County CCNA Short List

- ALLEGATIONS:
 - A County Department Deputy Director, as the Chair of a Committee:
 - Improperly voted for firms with whom she maintained close personal relationships.
 - Improperly influenced the votes of subordinate Committee members.
 - A County Department's policies were not in compliance with Florida Statutes.

2 Allegations were deemed inconclusive because there were no restrictions in place.



The Deputy Director was immediately removed from the Committee. The County also took immediate action to begin scoring all consultants' proposals and is in the process of finalizing revised PPMs related to this subject matter.



Investigation #2015-0007 Palm Beach County Fire Rescue Promotional Testing

- ALLEGATION: A County Fire Rescue employee, as a Subject Matter Expert for the Fire Rescue Promotional Exam Committee, violated Security Agreements by simultaneously tutoring exam candidates. The allegation was *Not Supported*.
- We did find Fire Rescue employees not in compliance with County Dual Employment Policies.



PBCFR concurred with the OIG's recommendation to ensure that where required, all employees should be aware of the County's Dual Employment Policies.



April 1, 2015 – September 30, 2015

Contract Oversight

Highlights

INSPECTOR GENERAL'S SIX MONTH HIGHLIGHTS



Contract Oversight

PREVENTION: To reduce the appearance of and opportunity for vendor favoritism and inspire public confidence that contracts are being awarded equitably and economically, Contract Oversight staff routinely attend selection committee meetings and perform contract oversight activities.

- Current Number of Contracts Monitored: 57
- Current Contract Value: \$1.03 Billion
- Number of Procurement Meetings Attended: 36



April 1, 2015 – September 30, 2015

Contract Oversight	Current 6 Months	Previous 6 Months
Issued Reports	2	2
Recommendations Made	1	3
Recommendations Accepted	1	3
Questioned and Identified Costs	\$3,075,543	\$198,674
Avoidable Costs	\$9,024,710	\$0



Contract Oversight Notification 2015-N-0001 Delray Beach Solid Waste and Recyclable Materials

The City's previous Commission rejected the OIG recommendation to competitively solicit waste collection services. The City incurred additional costs until a new Commission competitively procured these services.

> Questioned Costs \$3 million




By implementing previous OIG recommendation (2012-N-0002) and entering into a contract resulting from a competitive procurement, the City and its residents will realize significantly reduced waste collection fees.





Contract Oversight Review #2015-R-0001 Analysis of all Procurement Ordinances & Policies & Procedures for Palm Beach County's 38 Municipalities

- 80% Maintain
 - Written guidance, competitive procurement requirements, approval authority criteria and non-competitive requirements.
- 24% Maintain ordinances, policies, and procedures.
- Report information will be used in better focusing OIG contract oversight activities.
- Suggested municipalities review for best practices:
 - · Counterpart ordinances, policies, and procedures; and,
 - The American Bar Association's Model Procurement Code and the National Institute of Public Procurement.





April 1, 2015 – September 30, 2015

Audit

Highlights



April 1, 2015 – September 30, 2015

Audit Activities	Current 6 Months	Previous 6 Months
Issued Reports	1	2
Recommendations Made	40	42
Recommendations Accepted	40	38
Questioned and Identified Costs	\$2,308,793	\$880,504
Avoidable Costs	\$1,630,407	\$1,040,084



Audit Report 2015-A-0003

South Central Regional Wastewater Treatment and Disposal Board

FINDINGS: Significant control weakness identified; resulting in 40 recommendations.

- Contracts Not Competitively Procured
- Questionable Payroll and Benefits Transactions
- Unsubstantiated Credit Card Transactions
- Unauthorized Bank Account and Questionable Activities
- No Policies and Procedures for Raw Materials Disposal
- No Policies and Procedures for Fixed Assets
- No Policies and Procedures for Fuel Program
- Accounting Procedures Deficiencies
- Inadequate Oversight and Monitoring of Financial Activities

Questioned Costs \$2,247,519 Identified Costs \$61,274 Potential Avoidable Costs \$1,630,407

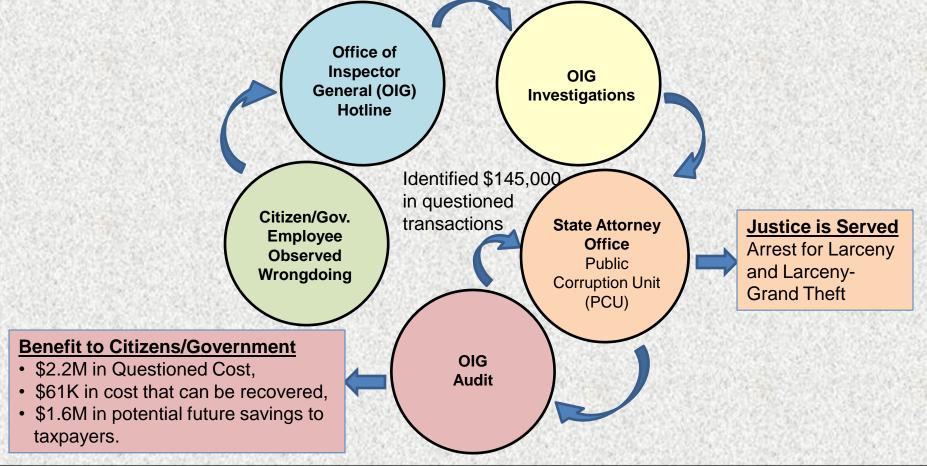
Corrective Actions: All 40 recommendations accepted; 21 implemented as of September 22, 2015.

<u>Criminal Action</u>: Questionable transactions referred to State Attorney's Office. Former Executive Director arrested for Larceny-Grand Theft.



How we all work together to fight fraud, waste, and abuse

South Central Regional Wastewater Treatment and Disposal Board



OIG RETURN ON INVESTMENT



	April - September 2015	June 2010 – Present
Questioned Cost A finding that the expenditure of funds for the intended purpose is unnecessary or unreasonable and/or lacks adequate documentation.	\$5,247,519	\$18,360,820
Identified Cost Those dollars that have the potential of being returned to offset the taxpayers' burden.	\$61,274	\$1,844,504
Potential Avoidable Costs Dollar value that will not be spent over three years if OIG's recommendations are implemented.	\$10,630,407	\$19,787,311
Recommendations/Corrective Actions	46 (100% Acceptance Rate)	477 (94% Acceptance Rate)
Calls and Correspondences	583	8,423

At the End of the Day, the OIG Provides Trust in Government.



Significant Recent Reports Published After the Reporting Period



Audit Report 2016-A-0001 - Village of Palm Springs, Public Service Department

FINDINGS: Control weaknesses were identified resulting in 16 recommendations.

- Lack of Monitoring Fuel Transactions
- Incorrect Mileage Entries and Discrepancies with Vehicle List
- Lack of a Fuel Contract
- No Policies and Procedures for Fuel Program
- No Process for Contract Monitoring
- No Scrapping Policy and Procedure
- Insufficient Credit Card Purchase Justification
- Lack of a Work Order System

Questioned Costs \$1,145,202 Potential Avoidable Costs \$84,675

<u>Corrective</u> Actions: All 16 recommendations accepted, 6 implemented as of November 2nd.

Fuel Monitoring with Exception Reporting
 Contract Solicitations and Monitoring
 Work Order Management System
 New Policies and Procedures

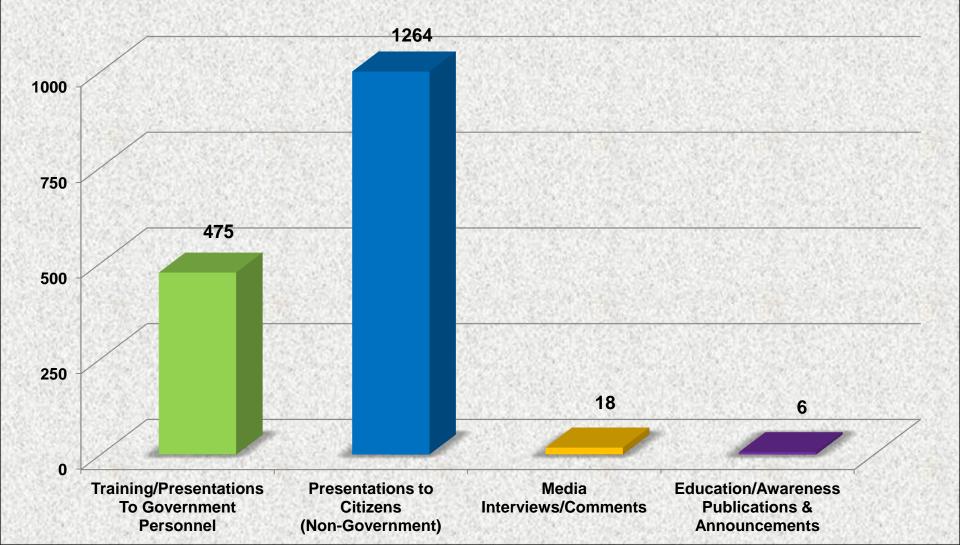


April 1, 2015 – September 30, 2015

Training and Outreach

TRAINING AND OUTREACH





TRAINING AND OUTREACH

Education/Awareness Publications & Announcements



OFFICE OF INSPECTOR GENERAL NEWSLETTER "A Quarterly Publication of the Office of Inspector General, Palm Beach County" **OFFICE OF INSPECTOR GENERAL PALM BEACH COUNTY** OIG TIPS AND TRENDS #2015-0004 SEPTEMBER 2015 John A. Carey Inspector General Inspector General Accredited OFFICE OF INSPECTOR GENERAL **Request for Proposal (RFP) Evaluation Criteria** UPDATE AND LESSONS LEARNED FROM RECENT PROJECTS June 2015 John A. Carey, Inspector General

Enhancing Public Trust in Government

Updates from your Inspector General May and November 2015





Protecting Your Tax Dollars



April 1, 2015 – September 30, 2015

Budget and Staffing

INSPECTOR GENERAL FY 2015 BUDGET & STAFFING



OIG Budget & Staffing

- Annual Budget: \$2.8 M
- Total Structure: 40
- Current Funded Positions: 23
- Current On-Hand Personnel: 22



That's what the average person spends on 1 cup of coffee



Compare with OIG Oversight Responsibilities

- County, Cities, SWA, and CSC Employees: 13,000
- Combined Budgets: **\$7.5 Billion**
- Current Contract Value Monitored:
 \$1.03 Billion
- "Auditable Units" identified: 788

INSPECTOR GENERAL FY 2015 BUDGET & STAFFING



OIG Budget & Staffing Compared with OIG Oversight Responsibilities

"The sheer size of the government operations that your office oversees and your office's jurisdiction and responsibility are unparalleled by any other local government inspectors general office."

2015 Association of Inspectors General Peer Review Report



April 1, 2014 – September 30, 2015

Lawsuit Update

LAWSUIT STATUS UPDATE



- November 14, 2011- Lawsuit filed by 15 municipalities
- March 12, 2015 Trial Court entered Final Judgment against municipalities
 - "The people are the municipalities, and the officials who represent the people may not undermine the electorate process because they disagree with the vote of the people." Judge Brunson
- May 5, 2015 13 municipalities appealed; County cross-appealed
- October 14, 2015 municipalities filed Initial Brief arguing:
 1) Only Florida Legislature or City Council can waive sovereign immunity; Voters cannot do so via referendum
 - 2) The amounts billed to municipalities constitute an unlawful tax
- October 22, 2015 Florida League of Cities filed Brief supporting municipalities



FISCAL YEAR 2015 SUMMARY & HIGHLIGHTS

FY 2015 – A YEAR OF TRANSITION AND GROWTH



Personnel:

- > 6 new hires (25% of current staff)
- > 100% new senior leadership team

Policies:

- New IG Approach
- > Updated Mission, Vision, and Values
- > Updated OIG Strategic Plan

FY 2015 – ACCOMPLISHMENTS



Building Credibility:



"The assessment was flawless."

- Re-accredited
- > Peer Reviewed

>

- First Comprehensive Risk Assessment
- Enhanced OIG Staff Development Training
 - Meetings/Speaking Engagements/Training Events:
 - **3,000 (+)** Citizens and Government Employees



"Met all current and relevant standards."

FY 2015 – ACCOMPLISHMENTS



Output/Outcomes:

- > We Listened: 1,100 (+) Call-ins and correspondences
- We Guarded and Saved Taxpayers Dollars:
 - > Questioned Costs: \$6.3 (+) M
 - Identified Costs: \$77 (+) K
 - > Avoidable Costs: **\$11.7 (-) M**
- > We Made Government Better:
 - > 94 Recommendations (96% Acceptance Rate)

OUTPUT: At the End of the Day, "Enhancing Public Trust in Government."



Plans, Objectives, and Initiatives

PLANS, OBJECTIVES, AND INITIATIVES



OIG Vision Statement:

To lead as a catalyst for positive change throughout local governments and public organizations in Palm Beach County with an inspired and skilled team that strives for continuous improvement.

Turning Vision into Reality Requires:

- Leadership at every level
- Staff development
- > Teamwork (OIG, Government, Citizens)

PLANS, OBJECTIVES, AND INITIATIVES



Focusing OIG limited resources:

- > Audit: Execute Audit Plan based on Risk Assessment
- Investigations: Continue to analyze anomalies/red flags
- Contract Oversight: Execute Plan based on Risk Assessment focusing on outcomes over output

Continuing IG awareness/info sharing initiatives:

- Internal (Government) Awareness Initiatives
- Business/Government Stakeholders Meetings
- Citizens Outreach







いてき まだし ひもうし かたい プレート たいさく ひかまた じき またし ひろう シントル・ボント ブルール たいさい ほうか かた またし ひゃうかい かたい ブルール たいさい たいさい ひきょうかい



THANK YOU! visit us online at www.pbcgov.com/OIG